### STUDENT SATISFACTION





Students who were satisfied with training provided by All Health Training

Compared to the victorian state average of 78.3% from other RTO's







#### POSITIVE ASSESSMENT



Students who reported a positive perception of the assessment process

Compared to the victorian state average of 72% from other RTO's



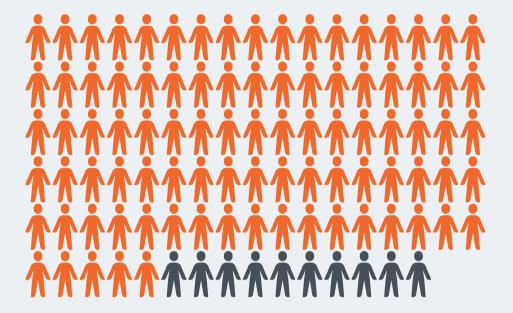






#### POSITIVE TEACHING





91%

# Students who reported a positive perception of teaching

Compared to the victorian state average of 73.3% from others RTO's





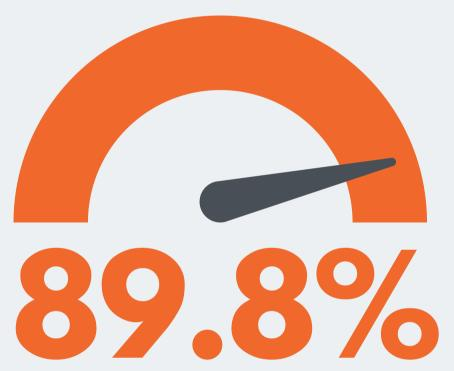


#### **ACHIEVEMENTS**



Students who achieved their main reason for training

Compared to the victorian state average of 75.2% from other RTO's



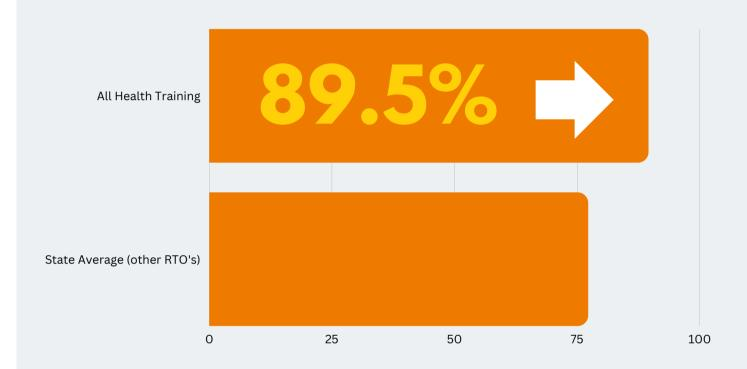






### **RECOMMENDATIONS**





## Students who would recommend All Health Training

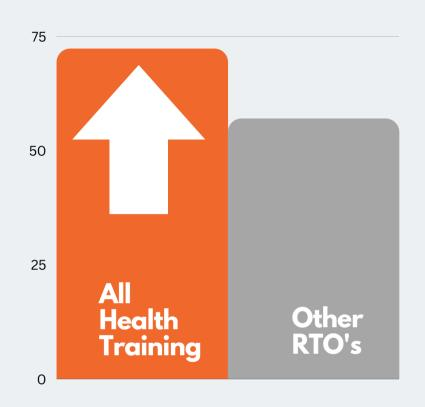
Compared to the victorian state average of 77.2% from other RTO's







### EMPLOYMENT OUTCOMES





**72.3% 57%** 

## Students with an improved employment status after training

Compared to the victorian state average of 57% from other RTO's







### ABOUT THIS SURVEY

This Student Satisfaction Survey report is conducted and provided by the Victorian Skills Authority on an annual basis.

In 2022, almost 62,000 Victorian students across more than 280 Registered Training Organisations (RTOs) participated in the survey.

A total of 314 students from All Health Training (22066) participated in the 2022 Student Satisfaction Survey. This is a response rate of 56.4%.

The above overview results present the key Performance Measures across Student experience and Student outcomes.

To learn more about this report, you may request information at any time by contacting All Health Training.

03 9894 3900 admin@aht.edu.au www.allhealthtraining.edu.au

Source: All Health Training (22066), 2022 RTO Performance Summary Report, Victorian Skills Authority



all health training

RTO.22066









www.allhealthtraining.edu.au